

Lamberts Lane, Congleton, CW12 4EP. Offers In excess of £1,000,000.



# Lamberts Lane, Congleton, CW12 4EP.


This newly constructed eco home built in 2022, is set within 8.17 acres of ground surrounded by open countryside and spectacular views, all within a tucked away location which is surprisingly close to Congleton Town. The Property is accessible via a single-track road over the Macclesfield canal, which is the sole access for the property and one other dwelling and stables. The approach is private with a lovely outlook as you arrive at the main house with its gated sweeping driveway providing plentiful parking.

This individual home has been constructed with an impressive contemporary design which is a contrast to your usual style equestrian property. There is a stable block with housing for up to four horses with the possibility to apply for more stables, if required and subject to obtaining approval. Planning permission has been granted for livery yard & menage, which is a fantastic opportunity for those looking for a business opportunity.

Accompanying the stables is approximately 8.17 acres of land with a natural pond which attracts local wildlife all framed by a picturesque countryside landscape. The exterior curtilage of the property remains unfinished, allowing purchasers to elect a design and choose their own materials. However, the interior of the property is completely finished to create a truly impressive home.

The interior is modern with its open plan design and highend finish with additional design features such as pocket doors to the main bathroom, creating a sleek and modern design. You are immediately welcomed into a superb sized open plan living kitchen complete with underfloor heating to the entirety of the ground floor.

The kitchen is well designed and furnished with on trend units including a kitchen island with seating for three and luxurious Quartz worktops.



The high gloss curved design compliments the modern style of the home perfectly and is enhanced with feature lighting & quality integrated appliances. Serving the kitchen is a separate utility room with partial views over the adjacent golf course. For convenience there is a ground floor shower room located just off the utility, ideal for after cleaning up after outdoor pursuits.

The lounge is complemented and divided from the kitchen by an open plan glass and oak style staircase whilst still retaining that modern open plan feel. You can't help but to be drawn to the full-length windows and bifolding doors which bring you full views over the accompanying land. Nestled by the modern wood burning stove, you can survey your grounds whilst watching the wonderful nature that living this particular lifestyle invites. Not only are you surrounded by nature you are on the cusp of woodland and Astbury Golf course as well as the Macclesfield canal & nearby Astbury Mere with its magnificent Cheshire scenery.

The first floor certainly creates an impact, with its open plan landing which exudes light via its Velux Skylights. The wood and glass galleried landing has a defined area perfectly designed to create an open plan study area. There are three double bedrooms with the main bedroom being the most impressive by virtue of size, design and its Juliette balcony, that not only creates a delightful outlook over the land and countryside horizon but floods the room with natural light. This room feels like you adjoin the outdoors with the full-length windows, glazed apex and patio doors which are a truly stunning design feature of this bedroom. This exceptional room also has the addition of an en-suite shower room.

The main luxurious bathroom has pocket doors and a modern free-standing bath with Velux skylight enabling you to gaze at the stars whilst you relax. Properties of this style within a countryside setting together with its accompanying land and stables really are a rarity. This truly one-of-a-kind property offers a harmonious lifestyle for equestrians or those looking to live the country lifestyle with the convenience of town amenities nearby which included Rail travel less than 1.5 miles away. With some of the most picturesque Cheshire scenery and canal side walks around, exploring this beautiful location all on your doorstep is priceless, therefore we encourage not only a viewing of the house but also of the grounds and immediate area, to fully appreciate what a rare opportunity it is to own a property and land of this caliber.

**Open Plan Kitchen** 14' 7" x 20' 3" (4.44m x 6.17m)

Open plan living kitchen with incorporating living, kitchen & dining areas. Furnished with a range of on trend grey gloss units with curved edges & contrasting white quartz worktops with matching splashback, upstand & incorporating inscribed drainer with a ceramic inset one and a half bowl sink & deck mounted chrome mixer tap over. Central island with seating for 3 people with concealed LED lighting and luxury quartz worktop with pop-up power point and incorporating storage below. Range of quality appliances, including a five-ring gas hob with extractor fan over double combination oven and grill, dishwasher. Niche for an American style fridge freezer, opening incorporating display cabinet. Anthracite triple glazed windows to rear and full-length window to side aspect. Defined living & dining space, feature open glazed & oak effect open staircase, central light point to island, main fitted smoke alarm and recess LED lighting to ceiling. Continuous marble high gloss tiled floor with underfloor heating, modern composite entrance door with obscured opaque glazed panel and matching central panel.

## Open plan lounge 15' 5" x 28' 6" (4.71m x 8.68m)

Having anthracite triple glazed bifold doors to the rear aspect with full length windows to the side and to the rear having views over the land. Triple colour change light to main lighting, continuous high gloss marble effect tile floor with under floor heating. Modern wood







burning stove with exposed chimney pipe set upon a matt granite hearth with matching black stone heat resistant tiled back.

### Utility Room 7' 7" x 7' 10" (2.30m x 2.39m)

Having a range of matching units in on trend grey gloss with marble effect quartz works surface over with inset ceramic sink and deck mounted mixer tap. Anthracite triple glazed window to side aspect & matching clear glazed panel and side door giving access to side garden with views over the adjacent woodland and Astbury golf course. Continuous grey high gloss tiled flooring with underfloor heating. Concealed integrated washing machine cupboard, gas central heating boiler (installed 2022). Access into shower room.

## **Shower Room** 6' 10" x 5' 6" (2.09m x 1.68m)

Having a quality modern suite comprising of enclosed shower cubicle with bifold shower door and twin shower with chrome rainfall effect shower, thermostatically controlled with detachable shower. Low level WC, modern wash hand basin with Incorporating drawer storage and illuminated mirror over, continuous grey gloss flooring with underfloor heating. Perspex shower screening to shower. LED recessed lighting to ceiling. Anthracite triple glazed window to the rear aspect.

## **First Floor Gallery Landing**

Velux triple skylights to vaulted ceiling & main fitted smoke alarm. Oak effect timber framed & glass galleried landing. Walk in storage cupboard. Radiator. Open defined area with open storage to eaves allowing space for an open study area.

# Bedroom One 11' 7" x 28' 5" (3.52m x 8.67m)

Having a triple glazed apex window anthracite sliding patio doors with a Juliette Balcony having views over the paddock & countryside. Two Velux skylights to vaulted ceiling. Radiator exposed stainless steel chimney pipe.

## En-suite 10' 9" x 2' 11" (3.28m x 0.89m)

Modern En-suite with an enclosed shower cubicle with bifold door and twin shower having a thermostatically controlled fixed rainfall shower and a detachable shower. Chrome heated towel radiator, low level WC, vanity wash hand basin with storage below. Extractor fan and LED lighting to ceiling, LVT grey oak effect flooring.

## **Bedroom Two** 7' 10" x 14' 1" (2.40m x 4.28m) Having Velux skylight to ceiling, anthracite triple glazed window to side aspect overlooking the adjoining Woodland and Astbury golf course. Radiator.

# **Bedroom Three** 7' 10'' x 14' 0'' (2.39m x 4.27m) Velux skylight to vaulted ceiling, anthracite double triple window to the side aspect, overlooking the adjoining woodland and Astbury golf course, radiator.

### Bathroom 6' 5" x 8' 4" (1.95m x 2.53m)

With sliding pocket door having a modern suite, comprising of a modern freestanding bath with wall mounted chrome mixer tap and shower attachment. Vanity wash hand basin with storage below & countertop basin with deck mounted chrome mixer tap over, W.C, Chrome heated towel radiator, recess LED lighting and extractor fan to ceiling.

### Externally

The property is approached from a single-track road onto the gated sweeping driveway allowing access to the house & stables.

#### Stables

## Stable 1- 3.61 x 2.91, Stable 2- 3.49 x 2.94 Stable 3 - 3.61 x 3.03, Stable 4- 3.49 x 2.98

Stable block with four stables, full electrics and water supply and drainage. Concrete base and apron extended to the perimeter and frontage of the stables. Water connection, Water to troughs.

#### Access

The property is accessed over a single track unadopted road with a right of way to the property & neighbouring property and stables.

#### Services

The property has a newly installed 2022 underground LPG gas tank, mains water & a septic tank for the sole use of the property.

#### Land

The land extends to 8.17 acres in its entirety. The land is enclosed and private with no public rights of way.


### Note:

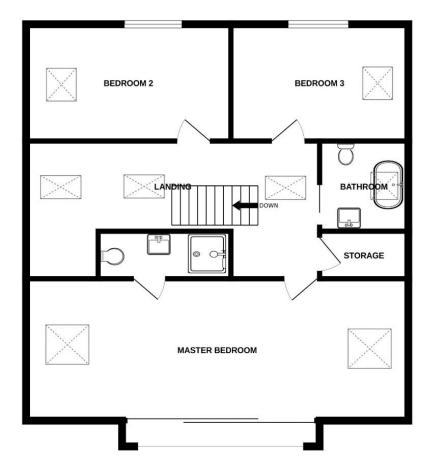
Council Tax Band: E EPC Rating: C Tenure: believed to be Freehold

Planning application for a Menage (15/3118C) and Livery yard (11/1543C) – Both applications can be viewed on Cheshire East Planning website under the numbers provided.







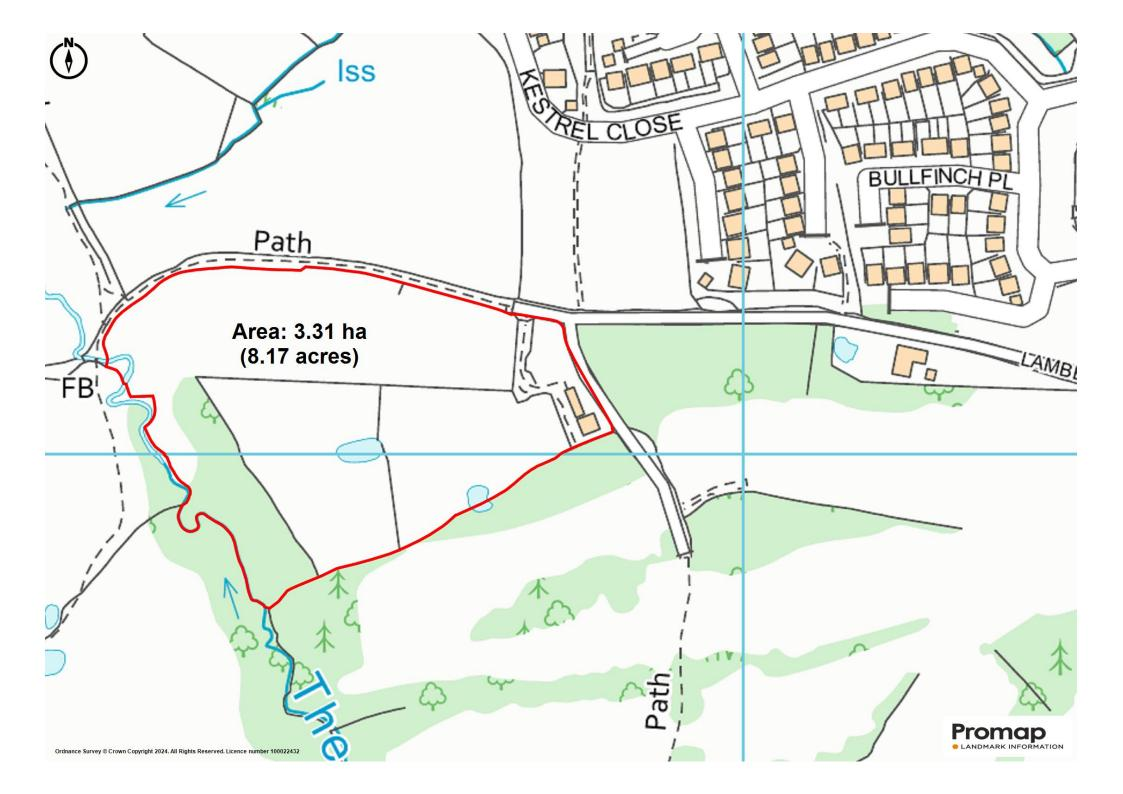






LAMBERTS LANE

Whilst every attempt has been made to ensure the accuracy of the floorplan contained here, measurements of doors, windows, rooms and any other items are approximate and no responsibility is taken for any error, omission or mis-statement. This plan is for illustrative purposes only and should be used as such by any prospective purchaser. The services, systems and appliances shown have not been tested and no guarantee as to their operability or efficiency can be given. Made with Metropix ©2024





**IMPORTANT:** Whittaker & Biggs for themselves and for the vendors or lessors of this property whose agents they are give notice that the particulars are produced in good faith and are set out as a general guide only and do not constitute any part of a contract and no person in the employment of Whittaker & Biggs estate agents has any authority to make or give any representation or warranty in relation to this property. The agent has not tested any apparatus, equipment, fittings or services and so cannot guarantee they are in working order or fit for their purpose. The agent would also like to point out that the majority of the photographs used on their brochures and window displays are taken with nonstandard lenses

16 High Street Congleton Cheshire CW12 1BD T: 01260 273241 E: congleton@whittakerandbiggs.co.uk

www.whittakerandbiggs.co.uk

